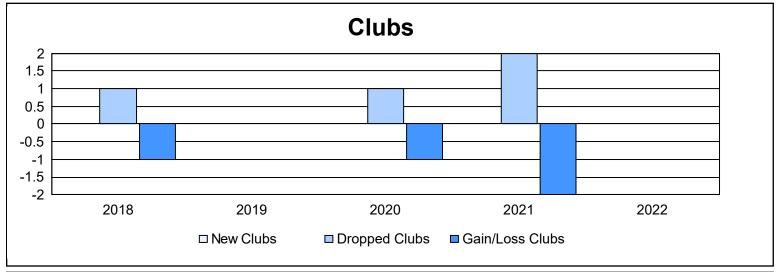
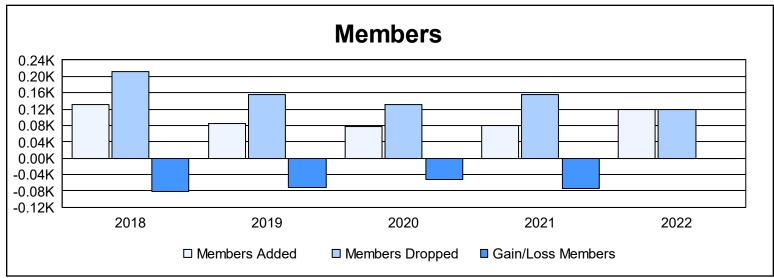
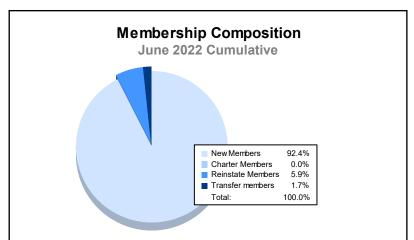
District 25 G

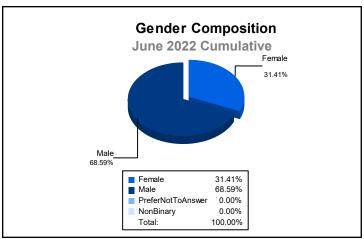
As of June 2022 Cumulative

Year	New Clubs	Dropped Clubs	Gain/ Loss Clubs	New Members	Charter Members	Reinstate Members	Transfer Members	Total Member Added	Total Members Dropped	Gain/ Loss Members
2017-2018	0	1	-1	123	0	6	2	131	212	-81
2018-2019	0	0	0	65	0	4	16	85	156	-71
2019-2020	0	1	-1	74	0	1	3	78	131	-53
2020-2021	0	2	-2	62	0	6	13	81	155	-74
2021-2022	0	0	0	109	0	7	2	118	119	-1
Average	0	1	-1	87	0	5	7	99	155	-56









MBR0065 Page 2 of 2 8/10/2022 3:04:39PM